#### SUMMARY ACTION MINUTES

#### REGULAR MEETING ORANGE COUNTY COMMUNITY CORRECTIONS PARTNERSHIP

Thursday, July 27, 2023, 2:00 P.M.

PROBATION DEPARTMENT MRC, Classroom 2 (behind Juvenile Hall) 333 The City Drive South (previously referred to as 333 Sidwell Way) Orange, California Ave. Santa Ana, California

**DANIEL HERNANDEZ, Chair** Chief Probation Officer

**AMIR EL-FARRA** Chief of Police, Garden Grove

MARTIN SCHWARZ Public Defender **DON BARNES** Sheriff-Coroner

**VERONICA KELLEY** Health Care Agency

TODD SPITZER District Attorney

ATTENDANCE: Members El-Farra, Schwarz, Graham (Acting Chair for Hernandez), Price (Alternate for Spitzer) and Puckett (Alternate for Barnes)

EXCUSED: Chair Hernandez, Members Barnes, Kelley and Spitzer

COUNTY COUNSEL: Liz Pejeau, Deputy

CLERK OF THE PARTNERSHIP: Jamie Ross & Sonia Acuna, Deputy Clerks

#### ADMINISTRATIVE MATTERS: (Items 1 - 5)

- 1. Welcome and Introductions <u>MEETING CALLED TO ORDER AT 2:03 P.M., BY ACTING CHAIR GRAHAM</u>
- 2. Receive and file Quarterly Report for April June 2023

891234567 **RECEIVED** 

x xx x

3. Discussion and approval of Working Group's recommendations for Countywide research process/scope <u>NO ACTION TAKEN</u>

## MINUTES – ORANGE COUNTY COMMUNITY CORRECTIONS PARTNERSHIP, July 27, 2023 - PAGE 1



#### SUMMARY ACTION MINUTES

#### 4. Discussion and approval of amending CCP Mission Statement

#### 951234678

x xxx

#### <u>CONTINUED TO 10/26/23, 2:00 P.M., REGULAR MEETING</u> <u>CCP MEMBERS WILL PROVIDE RECOMMENDATIONS TO WORKING GROUP TO</u> <u>REVIEW MISSION STATEMENT AND APPROVE AT NEXT MEETING</u>

- 5. Realignment Updates:
  - CCP Coordinator
  - Probation
  - Sheriff
  - District Attorney
  - Public Defender
  - Courts
  - Health Care/Mental Health
  - Local Law Enforcement
  - Board of Supervisors
  - Social Services
  - OC Community Resources
  - OC Department of Education
  - Community-Based Organization (Representative)
  - Waymakers (Victims Representative)

#### PRESENTED; MEMBER SCHWARZ REQUESTED HCA TO PROVIDE CONTACT INFORMATION FOR THE NEW VENDORS

#### **<u>PUBLIC & PARTNERSHIP COMMENTS</u>**:

#### PUBLIC COMMENTS:

Carole Urie - Oral Re.: Allow incarcerated persons to make free phone calls from jails

PARTNERSHIP COMMENTS: None

ADJOURNED: 2:26 P.M.

#### SUMMARY ACTION MINUTES

#### \*\*\* KEY \*\*\*

#### Left Margin Notes

1 Don Barnes
 2 Amir El-Farra
 3 Daniel Hernandez
 4 Veronica Kelley
 5 Martin Schwarz
 6 Todd Spitzer
 7 Jeffrey Puckett (Alternate)
 8 Todd Graham (Alternate)
 9 Suzie Price (Alternate)

(1st number = Moved by; 2nd number = Seconded by)

A = Abstained X = Excused N = No P.O. = Partnership Order

/s/

*Todd Graham Acting Chair* 

/s/

Sonia Acuna, Deputy Clerk of the Partnership



## AB 109 Quarterly Report

## April to June 2023

Prepared by:

Orange County Community Corrections Partnership



#### VISION STATEMENT

"Enhancing the quality of life of Orange County residents by promoting public safety, reducing recidivism and creating safer communities."

#### **MISSION STATEMENT**

The **Mission** of the Orange County Community Corrections Partnership is to enhance public safety by holding offenders accountable and reducing recidivism by utilizing fiscally responsible, quantifiable, evidenced based and promising practices that support victims and community restoration.







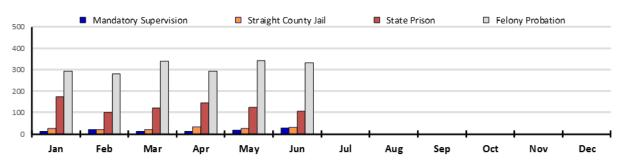
#### **CRIMINAL JUSTICE REALIGNMENT**

Felony Only Calendar Year 2023

#### I. FILINGS

	Measure	Monthly	СҮ		Q1			Q2			Q3			<b>Q</b> 4	
		Average	2023	Jan	Feb	Mar	Apr	May	Jun	Jul	Aug	Sep	Oct	Nov	Dec
	Felony Filings	1,046	6,277	1,110	892	1,281	984	1,121	889						

#### II. INITIAL SENTENCING



Sentencing Type		Month	СҮ		Q1			Q2			Q3			<b>Q</b> 4	
Sentencing Type		Avg	2023	Jan	Feb	Mar	Apr	Мау	Jun	Jul	Aug	Sep	Oct	Nov	Dec
A. Mandatory Supervision ("split") [PC§1170(h)(5)(b)]	4%	18	110	14	21	14	14	19	28						
B. Straight County Jail [PC\$1170(h)(5)(a)]	5%	26	156	26	21	20	33	25	31						
C. State Prison (non PC§1170 eligible)	26%	129	771	173	100	121	145	125	107						
D. Felony Probation [PC§1203.1]	64%	314	1,883	294	281	340	293	343	332						
E. TOTAL	100%	487	2,920	507	423	495	485	512	498						

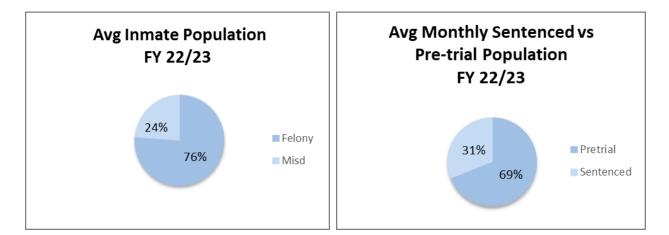
#### III. PETITIONS /COURT'S MOTIONS TO REVOKE/MODIFY

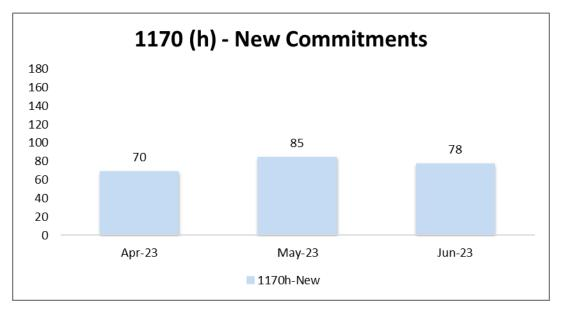
Petitions / Court's Motions		Month	СҮ		Q1			Q2			Q3			Q4	
Petitions / Court s Motions		Avg	2023	Jan	Feb	Mar	Apr	May	Jun	Jul	Aug	Sep	Oct	Nov	Dec
A. Mandatory Supervision ("split")	5%	37	219	29	41	49	36	32	32						
B. Postrelease Community Supv	20%	156	937	161	169	150	131	180	146						
C. Parole	4%	32	189	27	32	31	28	37	34						
D. Felony Probation	72%	573	3,435	540	543	543	578	662	569						
<ul> <li>Petitions</li> </ul>	31%	249	1,491	194	222	276	250	276	273						
<ul> <li>Court's Motion</li> </ul>	41%	324	1,944	346	321	267	328	386	296						
E. TOTAL	100%	797	4,780	757	785	773	773	911	781						





AVG Monthly PRCS Violators Booked	Menta	Health Tre	AVG Monthly Population of PC 1170(h)	
	Open Cases	New	Rec. Psy.	
127.00 max manth	Open Cases	Cases	Drugs	166.00
137.00 per month	1739	107	1115	166.00
Average Length of Stay 58.42	Siek Calls	Dr. Visita	Off Site	Serving an average of
	Sick Calls	Dr. Visits	Dr. Visits	156.98 days
	9709	8523	197	

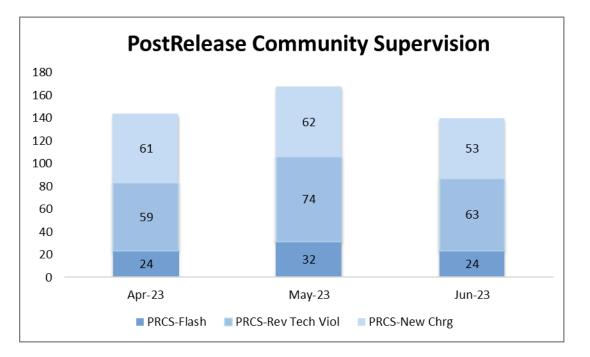




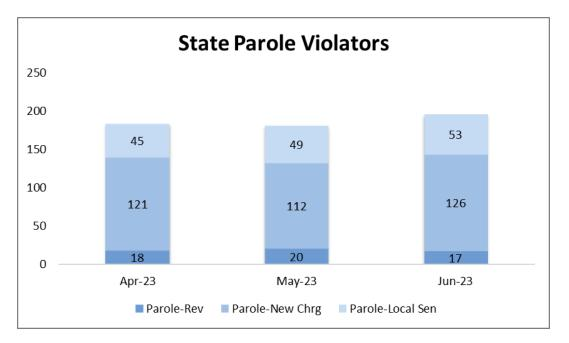
• Total number of PC 1170(h) offenders (non-violent, non-serious, non-sex offenders) sentenced to the Orange County Jails as a new commitment. Includes both straight and split sentences.







 Total number of Post-Release Community Supervision offenders booked on a 1) PC 3454(c) flash incarceration; 2) PC 3455(a) – revoked for technical violation; and 3) for new charges.



Total number of state parole violators booked on a 1) PC 3056(a) parole violation only; 2) received jail time as a result of a parole revocation hearing; and 3) any new offense(s) including PC 1170(h) charges.





The Public Defender's Office continues to assist in the reduction of recidivism by identifying and removing re-entry barriers within our Realignment client population. The Public Defender's Office Recidivism Reduction Unit (RRU) consists of attorneys, resource paralegals, Recidivism Reduction Advisors (RRA), and support staff. The RRU team is dedicated to creating improved opportunities for housing, education, employment, and mental health and substance abuse treatment services in order to assist our realignment population in acclimating back into society upon their release from custody.

With respect to our AB 109 population specifically, the overall number of Post-release Community Supervision (PCS), Mandatory Supervision (MS), parole cases, and contested hearings continues to fluctuate.

During this second quarter of 2023, the Public Defender's Office handled the following AB 109 matters:

PCS Cases Opened	MS Cases Opened	Parole Cases Opened	Total Court Appearances (includes PCS, MS and Parole)	Contested Hearings
490	95	100	1174	19

#### **Recidivism Reduction Unit**

The Public Defender's Recidivism Reduction Unit works closely with our AB 109 clients in order to determine their individual needs and to identify individual barriers to re-entry. Our RRAs have continued to meet with in-custody clients for the purpose of conducting comprehensive life interviews that help identify any obstacles in finding housing, employment, and mental health and substance use disorder (SUD) services. RRAs then collaborate with other County agencies, including the Probation Department, Health Care Agency, and the Orange County Sheriff's Department, to improve the delivery of necessary services.

For our in-custody AB 109 clients who suffer from SUDs, our RRAs conduct assessments using the ASAM tool to determine the client's necessary level of treatment. RRAs then work with Health Care Agency to secure appropriate treatment options. Our RRAs also access the State Automated Welfare System and CalWIN to determine if clients receive any benefits, such as Medi-Cal, CalWORKs, CalFresh, or general relief. For our in-custody SUD clients who do not actively receive Medi-Cal, and for those who are in need of a CalOptima-funded-bed, our RRAs refer them to our community partner, Project Kinship. Project Kinship then meets with the client, while they are still in-custody, and assists the client in applying for Medi-Cal prior to their release.

For our in-custody AB 109 clients who suffer from mental illness, our RRAs link them directly with Correctional Health Service's (CHS) Jail to Community Re-entry Program (JCRP). Our clients are then assessed by correctional mental health staff and are provided access and linkage to behavioral health and supportive services. This is just another example of how the RRU works with community partners and other agencies to resolve re-entry obstacles, decrease recidivism, and increase community safety.





Our RRAs also assist our AB 109 clients with transportation, transitional housing, SSA benefits, Medication-Assisted Treatment (MAT), and locating inpatient and outpatient SUD programs. Our clients' needs are unique and varied. Because of this, our RRAs work alongside our resource paralegals and support staff to provide a variety of resources. At times, our RRU team assists our clients at a very basic level, providing food and clothing. Often our clients have more complicated needs, which require additional assistance. This assistance can include:

- Obtaining vital records such as identification, driver's licenses, and birth certificates.
- Helping clients enroll in programs for family reunification services.
- Acquiring immigration documents to help clients obtain citizenship.
- Helping clients obtain government assistance, including General Relief benefits, food stamps, and Medi-Cal.
- Assisting clients with receiving mental health services.
- Helping clients receive veteran benefits and assistance.
- Helping client locate educational opportunities, professional licensing or vocational schools.

In addition, the RRU's New Leaf program assists clients with legal barriers, in order to increase opportunities in employment, professional licensing, and consumer credit. Our attorneys and paralegals collaborate with community organizations and community supervision to provide on-site legal advice on how to take advantage of motions and petitions offered within our New Leaf Program and to provide participants with the resources listed above. Our attorneys and paralegals provide weekly on-site assistance at Project Kinship, and our paralegals provide assistance three times a month at different parole and probation day reporting centers within the county. During this quarter, our office's collaboration with Orange County Sheriff's inmate services and correctional programming has resumed. Our attorneys and paralegals regularly meet with inmates housed in the Transitional Age Youth (TAY) and HUMV units as well as inmates participating in the "All In" program. Our attorneys and paralegals provide advice and guidance related to navigating the criminal justice system, successfully completing post-incarceration supervision, employment skills such as interviewing skills and resume building, child support, and our New Leaf Program resources.

During this quarter, our RRU team has actively filed the following motions and petitions:

- Penal Code 1203.4 motions requesting felony and misdemeanor convictions be set aside and dismissed from the client's record.
- Petitions for Certification of Rehabilitation requesting a full pardon from the Governor.
- Petitions to dismiss and seal convictions related to loitering with the intent to commit prostitution, pursuant to Senate Bill 357
- Petitions to terminate sex offender registration, pursuant to Senate Bill 384





These motions and petitions are of significant benefit to our clients as they eliminate or reduce obstructions to employment opportunities.

In the 2<sup>nd</sup> quarter of 2023, our RRU team has handled the following contacts:

Client Contacts	Program and	Obtaining Vital	Motions/Petitions
	Service Referrals	Records	Filed
5356	194	368	3038

The RRU is also committed to assisting clients successfully reenter the community by teaching life skills education to assist clients in meeting the needs and demands of present society. Our attorneys provide weekly life skills education within the custodial setting to a selected group of individuals, prior to their release from custody. These individuals learn to develop social, emotional, and thinking skills to help them adjust and succeed upon their reentry into the community. With the assistance of the Public Defender's RRU team, Realignment clients continue to make significant progress towards creating stability by learning life skills, obtaining employment, locating housing, and receiving treatment for substance use disorders and mental health diagnosis, thereby reducing recidivism and increasing public safety.





#### **Total Population Analysis**

In the 2<sup>nd</sup> quarter of 2023, the Orange County District Attorney's Office (OCDA) handled a total of 565 petitions for a violation of AB 109 supervision. The 565 petitions were for a total of 455 different defendants. Of the 455 defendants, 376 (86%) were repeat offenders, having received at least 1 prior petition. 228 (50%) had at least 5 prior petitions, and 100 (22%) had more than 10 prior petitions.

Additionally, in the 2<sup>nd</sup> quarter of 2023, the OCDA filed 979 new criminal cases—363 felony (37%), 616 misdemeanor (63%)—against a total of 808 defendants who are currently or previously on AB 109 supervision. Narcotic sales charges were the most common new felony filed against an AB 109 individual (57 cases). Auto theft, weapons offenses, and burglary charges remained common as well.

Overall, PRCS defendants remained the largest population of violators, and they were most likely to commit new offenses.

The following pages of this report break down the statistics by form of supervision—Mandatory Supervision (MS), PCS, and parole.

	2nd Quarter	YTD 2023	Projected 2023	Projected Change 2022 to 2023	2022	2021	2020
# Defendants	455	862	1724	28%	1350	1445	1615
# Grants/Cases	467	902	1804	25%	1438	1557	1712
# Petitions	565	1394	2788	-16%	3338	3545	3739

# of Prior Petitions	No Priors	1	2	3	4	5	6-10	11-15	More than 15
# Defendants this									
Quarter	79	48	35	30	35	22	106	55	45
# Defendants this Year	153	86	73	66	56	41	208	96	83

New Crime	2nd Quarter	YTD 2023	Projected 2023	Projected Change 2022 to 2023	2022	2021	2020
# of Defendants	808	1582	3164	12%	2820	2918	3024
Filed Cases	979	2311	4622	-17%	5599	5895	6167

\*This data is live and is constantly being added to and corrected. Past reported numbers change because cases are constantly being edited.





#### Mandatory Supervision Violation Analysis

In the 2<sup>nd</sup> quarter of 2023, the OCDA received 68 petitions for a violation of Mandatory Supervision by 54 defendants. Of these defendants, 40 were repeat offenders, having received at least 1 prior petition: 6 defendants had more than 5 petitions and 0 had over 10 prior petitions.

	2nd Quarter	YTD 2023	Projected 2023	Projected Change 2022 to 2023	2022	2021	2020
# Defendants	54	117	234	-13%	268	363	356
# Grants/Cases	66	152	304	-15%	356	475	454
# Petitions	68	171	342	-36%	534	741	588

# of Prior Petitions	No Priors	1	2	3	4	5	6-10	11-15	More than 15
# Defendants this Quarter	14	16	11	3	2	2	6	0	0
# Defendants this Year	32	31	21	14	7	3	9	0	0

Average Sentence for Sustained Violation: 6 months LOCAL

#### **New Crime Analysis**

In the 2<sup>nd</sup> quarter of 2023, the OCDA filed 260 new criminal cases—87 felonies and 173 misdemeanors against 211 defendants currently or previously on Mandatory Supervision. These new cases include felony charges of Narcotic Sales, Auto Theft, and Burglary.

New Crime	2nd Quarter YTD 2023 Pro		Projected 2023	Projected Change 2022 to 2023	2022	2021	2020
# of Defendants	211	431	862	5%	821	919	853
Filed Cases	260	654	1308	-21%	1662	1958	1818

Felony Case Breakdown (Count 1)						
NAR SALES	15					
AUTO THEFT	14					
BURGLARY	13					
THEFT	6					
FRAUD	6					
WEAPONS	6					
OTHER	27					

New Offense Rates for 2nd Quarter:

2022 - New offense w/in 1 yr of supervision \_\_\_\_\_64%

2020 - New offense w/in 3 yrs of supervision 83%

2018 - New offense w/in 5 yrs of supervision \_\_\_\_\_91%

\* Rates are for defendants placed on supervision during the 2nd Q 2022 with new offenses between 1/1/2020 and 3/31/2022, 2nd Q 2020 with new offense between 1/1/2020 and 3/31/2022, and 2nd Q 2018 with new offenses between 1/1/2018 and 3/31/2022.

Average time between being placed on Supervision and first date of violation for a new crime 167





#### Post Release Community Supervision Violation Analysis

In the 2<sup>nd</sup> quarter of 2023, the OCDA received 403 petitions for a violation of PCS by 308 defendants. Of these defendants, 272 were repeat offenders, having received at least 1 prior petition: 169 defendants had over 5 petitions and 86 had over 10 prior petitions.

	2nd Quarter	YTD 2023	Projected 2023	Projected Change 2022 to 2023	2022	2021	2020
# Defendants	308	593	1186	34%	884	943	1068
# Grants/Cases	308	598	1196	35%	884	943	1071
# Petitions	403	1033	2066	-17%	2497	2716	2226

# of Prior Petitions	No Priors	1	2	3	4	5	6-10	11-15	More than 15
# Defendants this Quarter	36	20	16	23	27	17	83	49	37
# Defendants this Year	62	40	40	39	42	34	175	85	76

Average Sentence for Sustained Violation: 125 Days Jail

#### **New Crime Analysis**

In the 2<sup>nd</sup> quarter of 2023, the OCDA filed 495 new criminal cases—193 felonies and 302 misdemeanors against 416 defendants currently or previously on PCS. These new cases include felony charges of Narcotic Sales, Auto Theft, and Weapons.

New Crime	2nd Quarter	YTD 2023	Projected 2023	Projected Change 2022 to 2023	2022	2021	2020
# of Defendants	416	809	1618	13%	1432	1558	1506
Filed Cases	495	1152	2304	-16%	2753	3022	2897

Felony Case Breakdown (Count 1)						
NAR SALES	33					
AUTO THEFT	24					
WEAPONS	24					
BURGLARY	19					
ASSAULT	15					
NAR POSS	12					
OTHER	59					

New Offense Rates for 4th Quarter:

2022 - New offense w/in 1 yr of supervision 61%

2020 - New offense w/in 3 yrs of supervisio 68%

2018 - New offense w/in 5 yrs of supervisio 80%

\* Rates are for defendants placed on supervision during the 2nd Q 2022 with new offenses between 1/1/2020 and 3/30/2022, 2nd Q 2020 with new offense between 1/1/2020 and 3/31/2020, and 2nd Q 2018 with new offenses between 1/1/2018 and 3/31/2018.

Average time between being placed on Supervision and

first date of violation for a new crime 375





#### **Parole Violation Analysis**

In the 2nd quarter of 2023, the OCDA received 94 petitions for a violation of Parole by 93 defendants. Of these defendants 64 were repeat offenders, having received at least 1 prior petition: 31 defendants had more than 5 petitions and 14 had over 10 prior petitions.

	2nd Quarter	YTD 2023	Projected 2023	Projected Change 2022 to 2023	2022	2021	2020
# Defendants	93	152	304	52%	200	198	316
# Grants/Cases	93	152	304	52%	200	198	315
# Petitions	94	190	380	28%	298	307	435

# of Prior Petitions	No Priors	1	2	3	4	5	6-10	11-15	More than 15
# Defendants this Quarter	29	12	8	4	6	3	17	6	8
# Defendants this Year	59	15	12	13	7	4	24	11	7

Average Sentence for Sustained Violation: 140 days JAIL

#### **New Crime Analysis**

In the 2<sup>nd</sup> quarter of 2023, the OCDA filed 224 new criminal cases—83 felonies and 141 misdemeanors against 181 defendants currently or previously on Parole. These new cases include felony charges of Auto Theft, Narcotic Possession and Narcotic Sales.

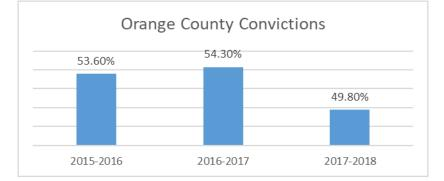
New Crime	2nd Quarter	YTD 2023	Projected 2023	Projected Change 2022 to 2023	2022	2021	2020
# of Defendants	181	342	684	21%	567	613	612
Filed Cases	224	505	1010	-15%	1184	1327	1314

Felony Case Breakdown (Count 1)							
NAR POSS	12						
WEAPONS	10						
NAR SALES	9						
VANDALISM	9						
ASSAULT	8						
SEX ASSAULT	7						
BURGLARY	6						

\*The Orange County District Attorney's Office (OCDA) is working with the California Department of Corrections and Rehabilitation (CDCR) to acquire data. The data would enable the OCDA to report local recidivism measures comparable to the other types of AB109 supervision. Currently the CDCR has only released recidivism measures for Orange County offenders for fiscal year 2017-2018 and earlier. On the next page is a graph that shows the past three years of available recidivism measures for Orange County using CDCR data.



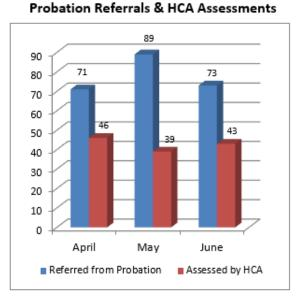




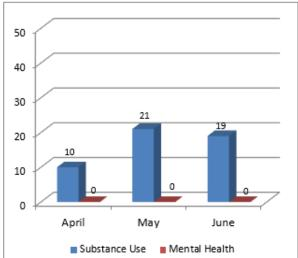




#### **Mental Health and Recovery Services**



#### **Referrals and Admissions**



Admitted to Outpatient Treatment

#### Admitted to Recovery Residences 10 5 2 0 0 April May June April May June Residential Treatment Recovery Residences Clinically Managed Withdrawal Management

#### Admitted to Residential Treatment & **Clinically Managed Withdrawal Management**





#### HCA AB 109 Referrals and Admissions from January through March 2023:

Services	Referrals	Admissions
Outpatient Substance Use Disorder	69	50
Residential Treatment	27	6
Clinically Managed Withdrawal Management	9	2
Narcotic Treatment Program	15	3
Outpatient Mental Health Treatment	6	0
Bridge Psychiatric Services	0	0
Full Service Partnership	8	5
Recovery Residences	5	3

#### Mental Health and Recovery Services (MHRS)

HCA AB 109 screeners continue to be available on site at the Santa Ana Probation Office to screen, assess, facilitate linkage, and coordinate services with probation officers and service providers. Currently, HCA has 3 AB 109 screeners and 1 remaining vacant position.

During this quarter, HCA AB109 team received 233 AB 109 referrals from Probation, completed 128 assessments and made 139 service referrals. Of the service referrals made, 19% were for residential substance use disorder (SUD) treatment, 50% for outpatient SUD treatment, 6% for clinically managed withdrawal management, 4% for recovery residences, 4% for outpatient mental health and bridge psychiatric services, 11% for narcotic treatment program, and 6% for Full-Service Partnership services. During this quarter, there were 69 service admissions. HCA AB 109 team continues to work closely with probation officers to engage AB 109 clients in services and re-refer as needed.

HCA MHRS system navigators continue to work closely with Correctional Health Services to provide in reach, transportation, and linkage upon release. During this quarter, 12 individuals with serious mental illness successfully enrolled at the Open Access North program upon release and 4 individuals on medication-assisted treatment enrolled at the Santa Ana Substance Use Disorder (SUD) clinic.

HCA Residential Treatment Services began to accept enrollment for short term recovery residence beds for clients leaving withdrawal management who are waitlisted for a residential treatment bed. Negotiations are underway with a few new service providers to increase residential treatment services and withdrawal management services in the county.





#### **Correctional Health Services**

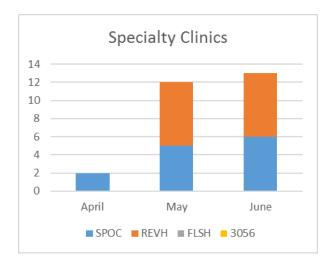
#### Vivitrol Administration, Emergency Room, and Hospitalizations

Correctional Health Services' staff administered zero (0) Vivitrol in the 2<sup>nd</sup> quarter of 2023. This is a decrease from two (2) the previous quarter. A total of fifteen (15) AB 109 inmates were either hospitalized or treated in the Emergency Department. This was an increase from eight (8) the previous quarter.



#### **Specialty Clinics**

All primary care physician services are provided within the jail; however, when an AB 109 inmate needs specialty services, they are transported to specialty medical clinics off-site (such as, Cardiology, Nephrology, Oncology, OB, Surgery, etc.). There are currently 30 specialty clinic services available with 27 clinic visits completed during the 2<sup>nd</sup> quarter of 2023 for AB 109 inmates specifically. This equates to approximately 5% of the total specialty clinic services for this quarter.







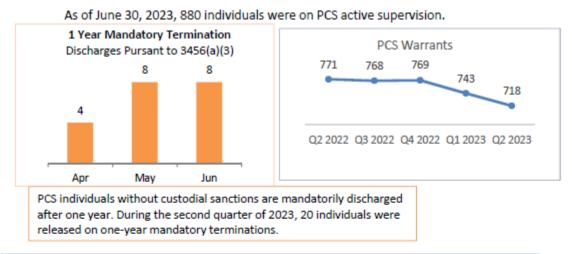
AB109 Type:	SPOC	REVH	FLSH	TOTAL
TOTAL NUMBER OF APPTS	13	14	0	PER CLINIC
AUDIOLOGY	0	0	0	0
CARDIOLOGY	1	0	0	1
CARDIO THORACIC SURGERY CLINIC	0	1	0	1
DERMATOLOGY	0	2	0	2
ECHOCARDIOGRAM	0	0	0	0
EEG	0	0	0	0
ENDOCRINOLGOY	0	0	0	0
ENT	0	0	0	0
GASTROENTEROLOGY	2	1	0	3
GENERAL SURGERY	0	1	0	1
GI LAB	0	0	0	0
HAND SPECIALTY	0	0	0	0
HEMATOLOGY/ONCOLOGY	0	2	0	2
INFECTIOUS DISEASE	0	0	0	0
INTERVENTIONAL RADIOLOGY	0	0	0	0
NEPHROLOGY	1	1	0	2
NEUROLOGY	0	0	0	0
NEUROSURGERY	1	0	0	1
NUCLEAR MEDICINE	0	0	0	0
OPTHALMOLOGY	4	1	0	5
ORAL SURGERY	0	1	0	1
ORTHOPEDICS	1	2	0	3
OT	0	1	0	1
OTHER	0	0	0	0
PET SCAN	0	0	0	0
PHYSICAL THERAPY (PT)	1	0	0	1
PODIATRY	0	0	0	0
RADIOLOGY	0	0	0	0
ULTRASOUND	1	1	0	2
UROLOGY	1	0	0	1
				27

In-custody Correctional Health Services triages and screens every AB 109 inmate in the jail to determine their medical and mental health needs and subsequent treatment and medication plan. The volume of patients is reflected in the Sheriff's section of this report, as all in-custody inmates on the Sheriff's census are also managed by in-custody healthcare staff.





Since the inception of AB 109 through June 30, 2023, OC Probation has supervised 11,445 former state prisoners.



PCS Controlling	PCS Controlling Person Offense	Property	Drug	Weapons	Other
(All Felonies)	14%	31%	30%	10%	15%

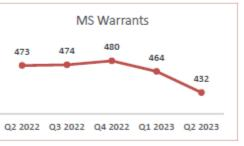
#### Mandatory Supervision

Individuals with MS Convictions from October 1, 2011 through June 30, 2023 = 4,742

Mandatory Supervision (MS) individuals are offenders sentenced under PC § 1170(h) who receive jail time followed by supervision. During the second

quarter of 2023, 48 individuals were sentenced to MS. In addition, 36 individuals were sentenced but are still in Orange County Jails – once released, OC Probation will supervise them.

> As of June 2023, 256 individuals are actively supervised while 432 individuals are on active warrant.



#### Day Reporting Centers (DRC)

April 1, 2023 - June 30, 2023

90 Program Referrals			40 Program Entries Risk Level at Entry (%)		44 Program Discharges Phase at Exit 1-3 (%)		
Referral Reason (%)							
	Benefit to Participant	30%	High	75%	1	23%	
	Sanction	9%	Medium	20%	2	59%	
	Both	18%	Low	5%	3	18%	
	Unknown	43%	Not Assessed	0%			

#### ORANGE COUNTY COMMUNITY CORRECTIONS PARTNERSHIP (CCP)

#### PROPOSED MISSION STATEMENT:

The Mission of the Orange County Community Corrections Partnership is to enhance public safety, facilitate successful reentry into the community, reduce recidivism, and improve outcomes for individuals by utilizing evidence-based and best practices and programs that support victims and community restoration in partnership with community-based organizations.



## Hub for Integration, Reentry & Employment

## **Reentry Resource Fair Stats**

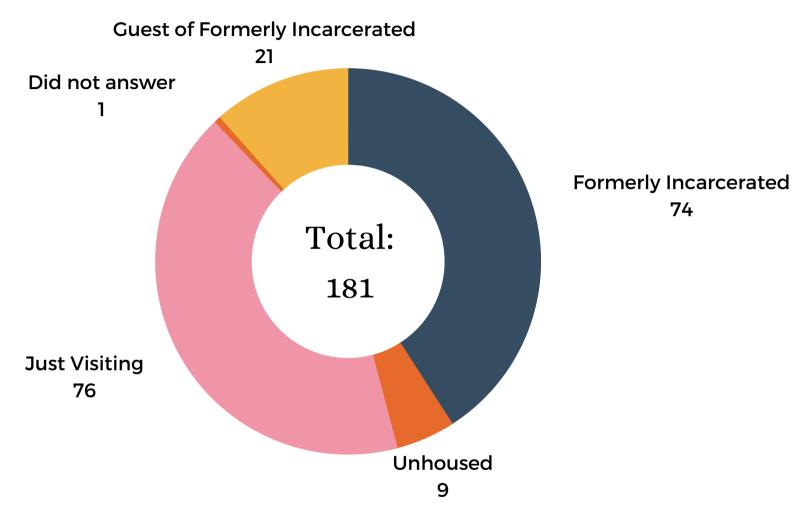
## May 10, 2023 Honda Center, Anaheim



### www.hireoc.org



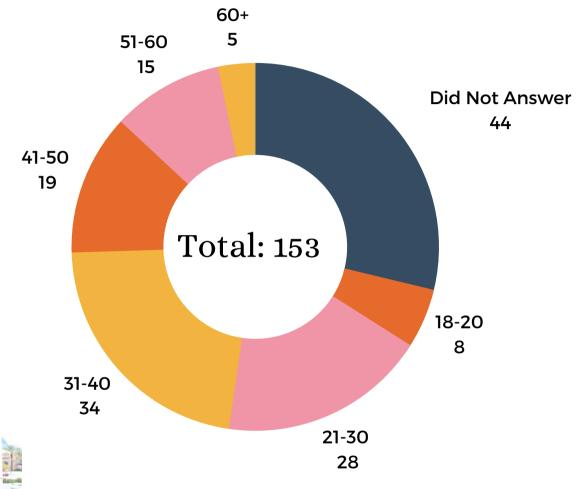
# **ATTENDEES**:



\*\*181 people registered. 363 total entered the event (Up from 312 in 2022). Not all people were accounted for and not all people who entered the event turned in a form upon entry/exit. This will be reflected throughout the numbers. Additionally, there is a high number of "did not answer" as many forms were not filled out entirely. There are also many individuals that marked multiple choices which will be reflected in the numbers.



# ATTENDEE AGE:



\*Youngest attendee was 18; most senior attendee was 67



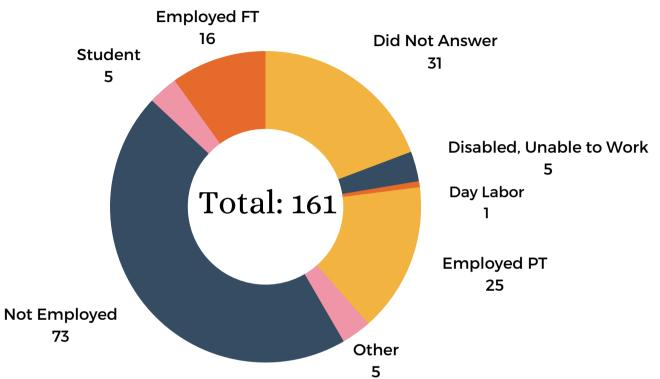


# ATTENDEE EMPLOYMENT STATUS:

### Question: What is your current employment status?

Multiple Response Instances:

- 1 disabled + other
- 1 full-time + part-time
- 1 not employed + disabled
- 1 not employed + student
- 2 part-time + not employed
- 2 part-time + student



"Other" Replies:

- Collections
- Independent Contractor
- Need a Job
- Recently Unemployed
- Seeking Employment

\*\*Answers are copied verbatim from forms turned in



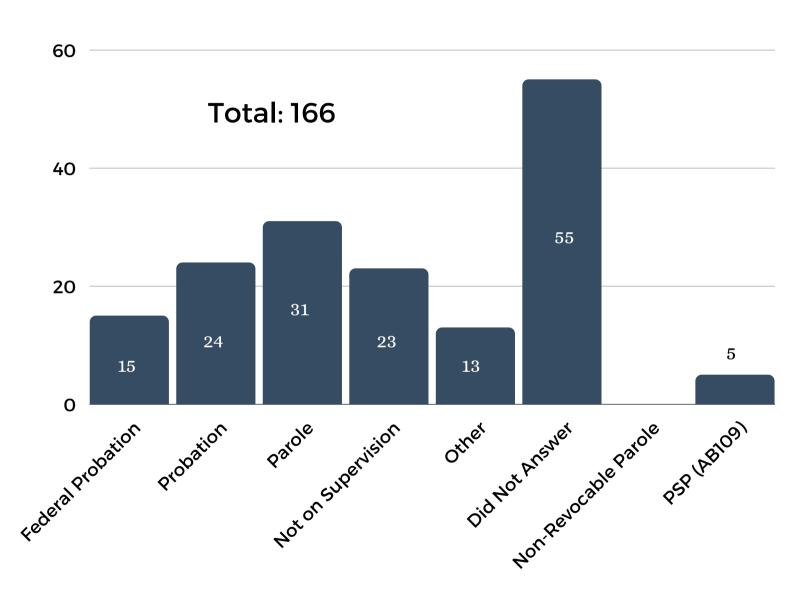
Attendee applies for jobs with Knott's Berry Farm





# **ATTENDEE RELEASE STATUS:**

## Question: What is your release status?



"Other" Answers:

- Neither
- No criminal record
- None
- Discharged my number seven years ago
- Discharged Parole
- Drug Court
- None of the above
- Nothing
- PCSR AB109
- Discharged

\*\* Answers are copied verbatim from forms collected

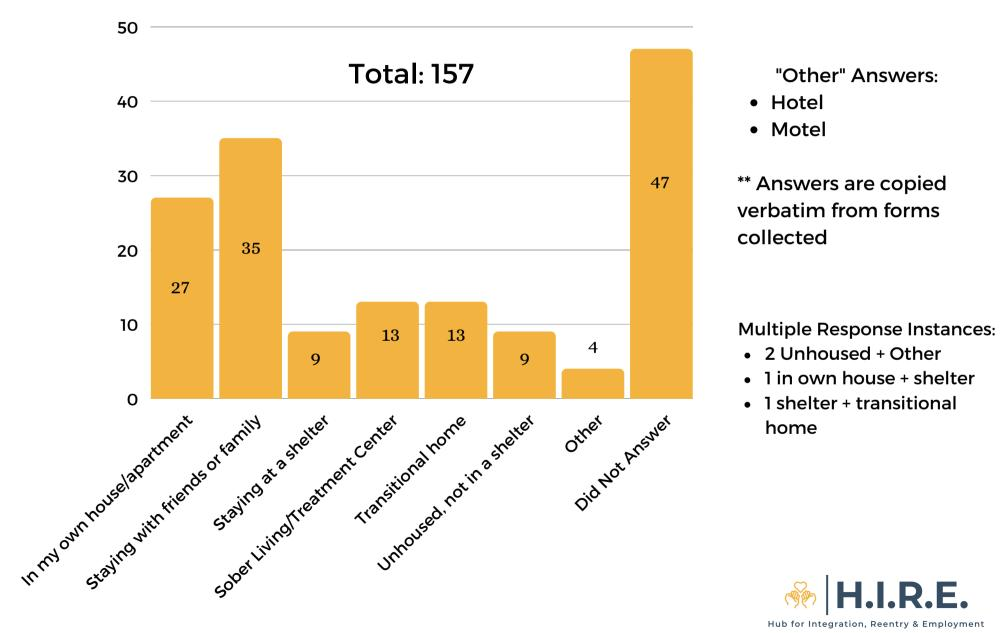
Multiple Response Instances:

- 1 parole + PSP AB109
- 1 probation + parole
- 1 probation + PSP AB109
- 1 federal probation + probation

HILL FOR Integration, Reentry & Employment

# **ATTENDEE HOUSING STATUS:**

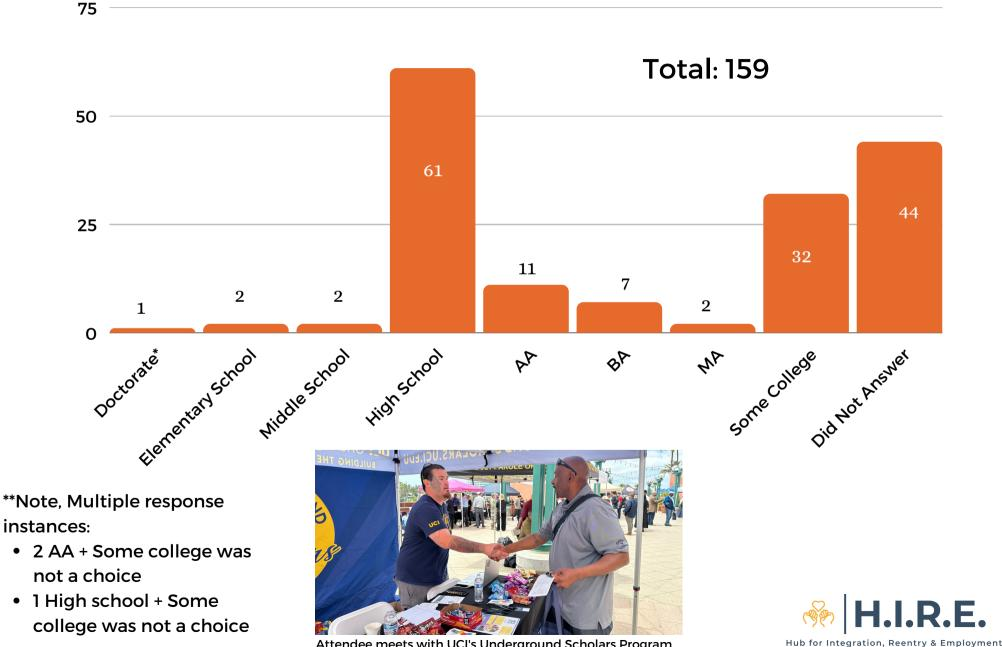
Question: What is your housing status?



Hub for Integration, Reentry & Employment

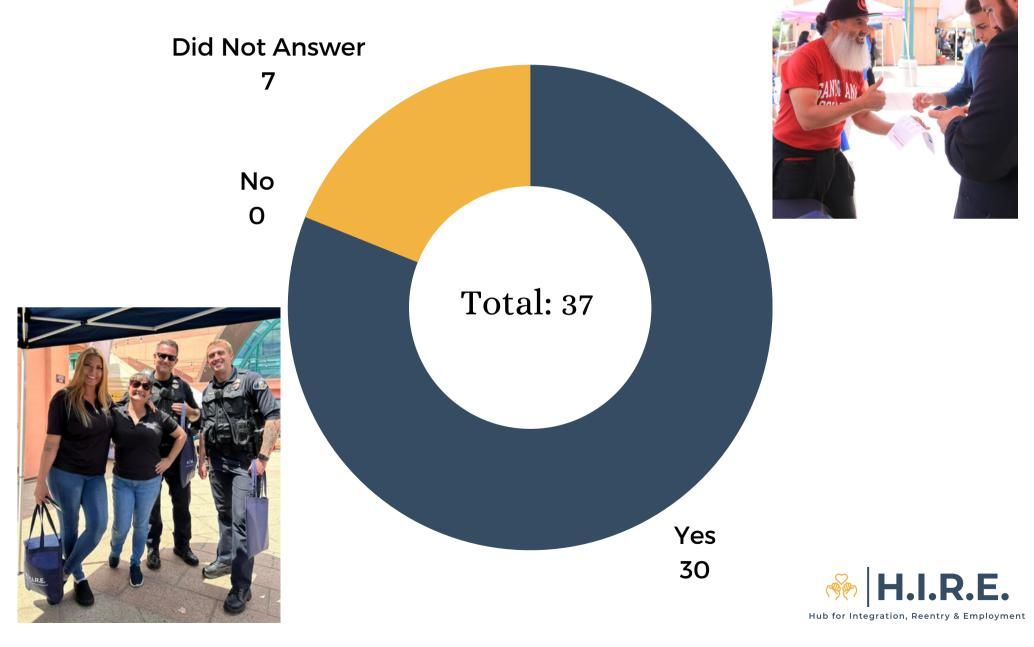
# **ATTENDEE EDUCATION LEVEL:**

Question: What is the highest level of education you have completed?



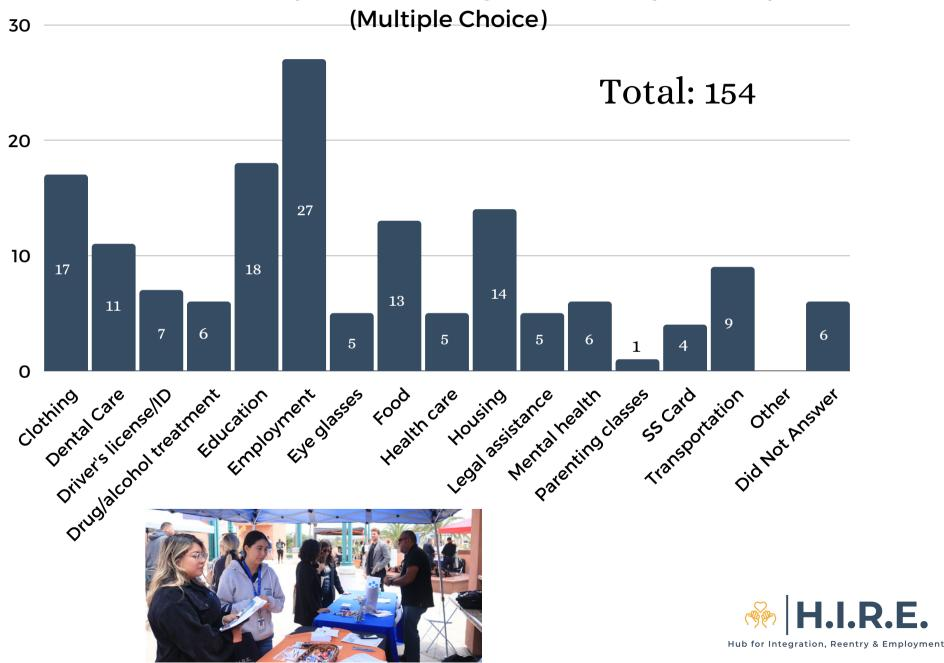
Attendee meets with UCI's Underground Scholars Program

# DID ATTENDEE RECEIVE USEFUL INFO TODAY?



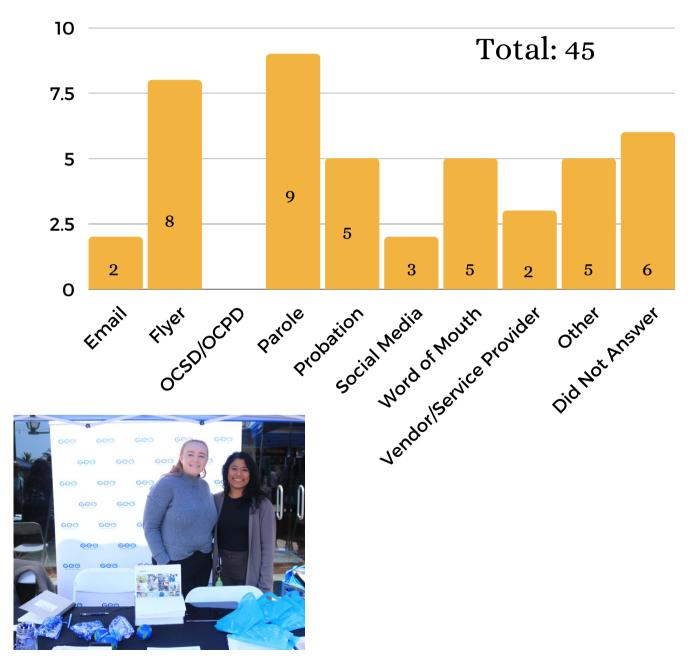
# MOST USEFUL INFORMATION:

Question: Please check any of the following services that you think you will use



# HOW ATTENDEES HEARD ABOUT THE FAIR:

Question: How did you hear about the H.I.R.E. Resource Fair? (Check all that apply)



\*For "Other" there was a space to answer \*\*Note, there is a follow up question asking if you checked flyer or email, please explain where you received it

Email/Flyer:

- DRC
- Alternative working
- County of Orange
- Mery House Navigation
   Center
- Chrysalis
- Clean Path Sober Living
   Home
- My case manager from Thomas House emailed me
- Email
- Shelter/Program

Other:

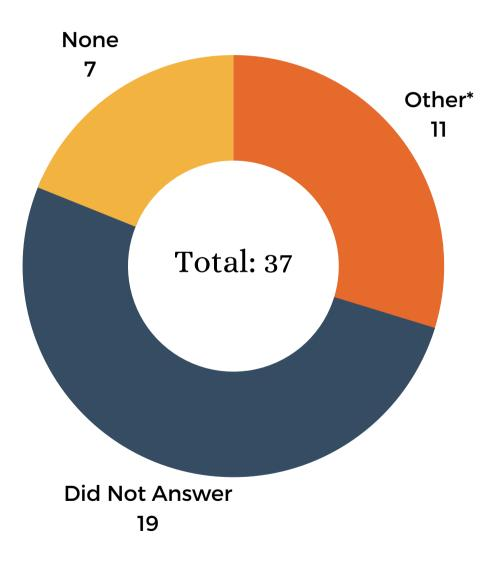
- Prob. DEF
- family
- homeless shelter
- Geo Reentry Connections
- DRC

\*\* Answers are copied verbatim from forms collected.



# OTHER SERVICES ATTENDEES WANT TO SEE:

Question: What services were missing that you would like to see or need more of?

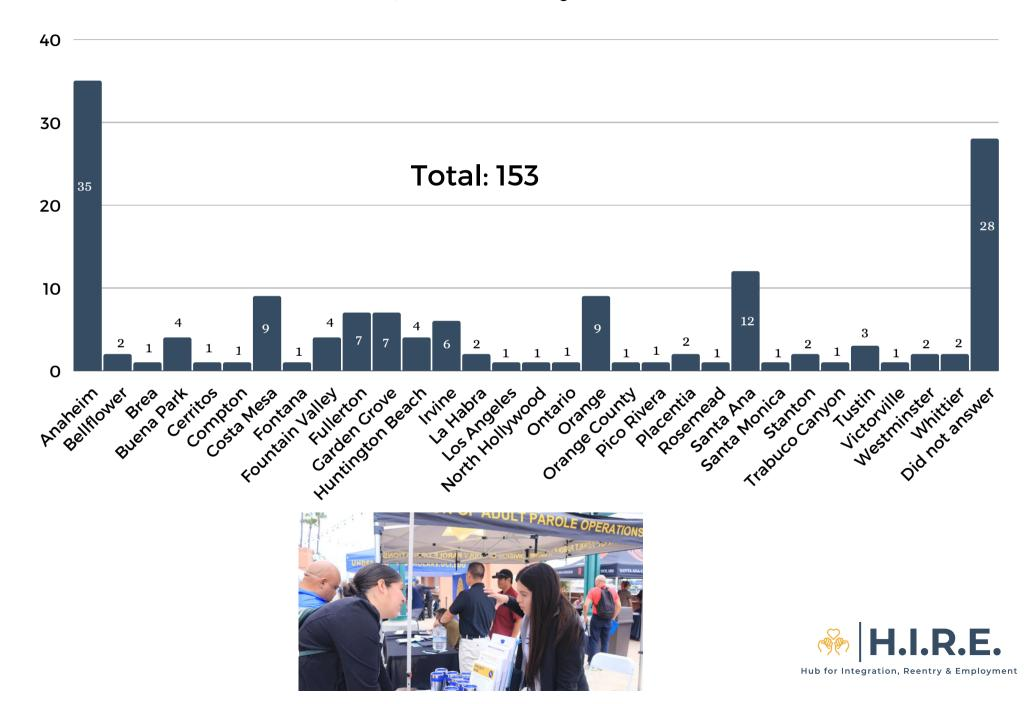


**Open Ended Question:** 

- job opportunities (more focused companies)
- more trainings/workshops
- mental health
- employment
- social groups
- housing
- more job opportunities
- more info on events such as today. Making list of other state and local
- actual job placement
- schooling
- find a job
- \*\* Answers are copied verbatim from forms collected

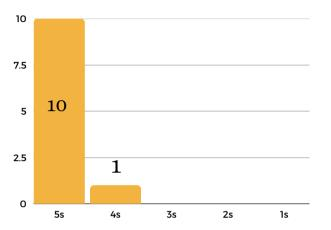


**ATTENDEE CITY:** Write in Question: City of Residence

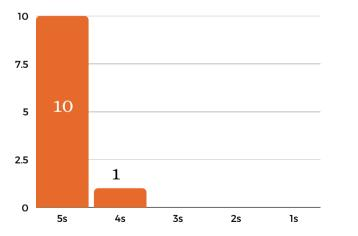


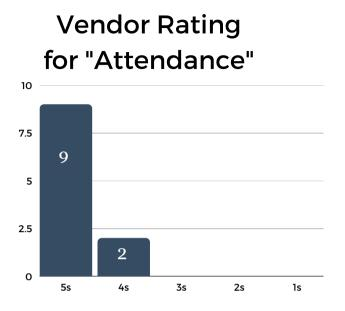
# Vendor Survey Results:

## Vendor Rating for "Overall Resource Fair"

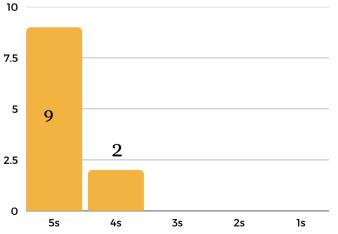


Vendor Rating for "Day/Time/Location"



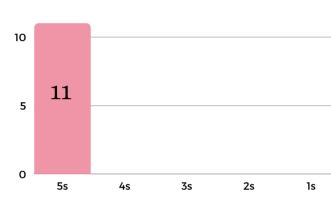


## Vendor Rating for "Event Sign Up & Communication"

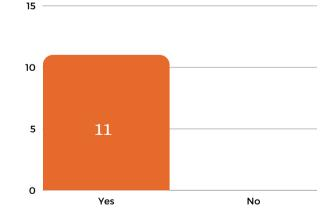


## Vendor Rating for "Event Set-Up"

15



# Would your agency attend again?



H.I.R.E.

\*\*\*Vendors were asked to rate the categories out of 5

Total: 11

# Vendor Feedback:

### Vendors were asked if they were to attend a similar event again and why:

- "Always a beneficial opportunity to share resources to the community"
- "There were a lot of helpful resources"
- "Yes, great networking"
- "Yes, helps to get information of services to those that might not go to the library"
- "Yes, all organizations in the space need collaboration"
- "Yes, there were a lot of helpful resources"
- "Yes, absolutely"
- "Yes; always a beneficial opportunity to share resources to the community. Thanks for having us!"
- "Yes, very beneficial, making connections"
- "Yes, to provide services to understand population LA/OC County"
- 3 "Yes"

#### Vendors were asked to share success stories:

- "I had clients that got a great deal out of the day. Especially the client that has been very discouraged as of late and shared how nice and motivating it was to get out and speak with businesses in this safe to share setting."
- "Another client was able to connect with the Public Defender and see her current status, and she
  was thrilled with the results. Bringing her confidence that she is almost around the corner to the
  next season in her life! Her career goals are working with non-profits in social work, so she was able
  to make great connections."
- "I know many applications for support were collected by [Name Redacted] at the Dept. of Rehab. And NextPath hopes to support those folks to successful outcomes in employment once processed with DoR.



\*\* Answers are copied verbatim from emails/forms collected



## Summary

181 Registered
113 Guests
51 Unique Vendors
2 HIRE Staff
16 Volunteers
Total: 363






44 People Enrolled for Free Food 80 Hygiene Kits & Blankets Given Away















REE

**511 TABLET** 

ASK ME

HOW TO SIGN UP

FOR COLLEGE















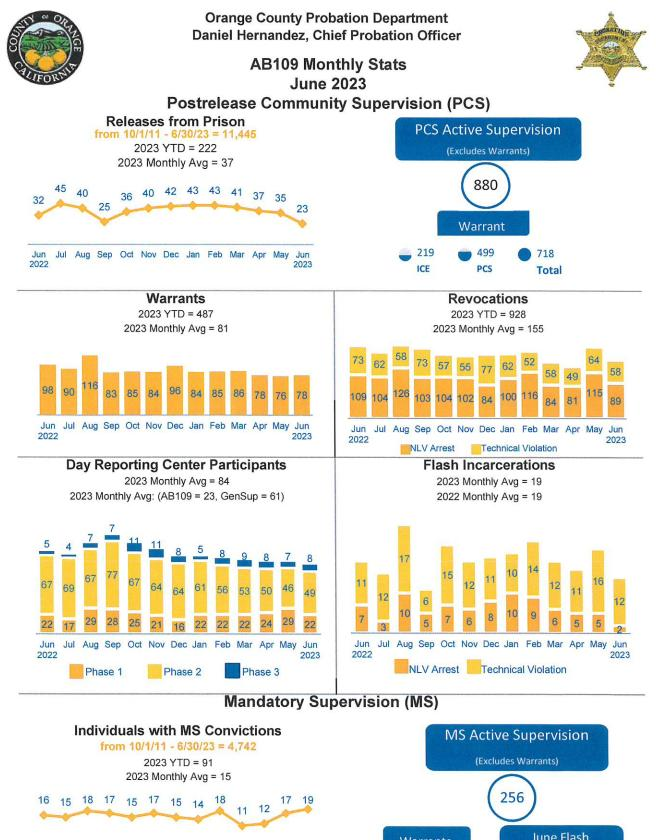












Jun Jul Aug Sep Oct Nov Dec Jan Feb Mar Apr May Jun 2022 2023

