SUMMARY ACTION MINUTES

REGULAR MEETING ORANGE COUNTY COMMUNITY CORRECTIONS PARTNERSHIP



Thursday, July 22, 2021, 2:00 P.M.

STEVE SENTMAN, Chair Chief Probation Officer

TOM DARÉChief of Police, Garden Grove

MARTIN SCHWARZ
Public Defender

DON BARNESSheriff-Coroner

JEFF NAGELHealth Care Agency

TODD SPITZERDistrict Attorney

ATTENDANCE: Members Schwarz, Sentman, Balicki (Alternate for Barnes), Mugrditchian (Alternate for Nagel) and Rodriguez (Alternate for Spitzer) (All Members participated via Zoom)

EXCUSED: Members Barnes, DaRé, Nagel and Spitzer

COUNTY COUNSEL: Wendy Phillips, Deputy (Participated via Zoom)

CLERK OF THE PARTNERSHIP: Jamie Ross & Sonia Acuña, Deputy Clerks (Participated via Zoom)

ADMINISTRATIVE MATTERS: (Items 1 - 5)

1. Welcome and Introductions

MEETING WAS CALLED TO ORDER AT 2:01 P.M., BY CHAIR SENTMAN; CHAIR CALLED ROLL AND CLERK CONFIRMED QUORUM

2. Discussion of State audit on AB 109

DISCUSSED

3. Discussion and approval of project to be funded with FY 2021-22 Public Safety Realignment: H.I.R.E. Resource Fair (Community-based Organization - \$10,000)

541236789 APPROVED AS PRESENTED xxx x

4. Receive and file Quarterly Report for April – June 2021

RECEIVED

SUMMARY ACTION MINUTES

5. Realignment Updates:

- CCP Coordinator
- Probation
- Sheriff
- District Attorney
- Public Defender
- Courts
- Health Care/Mental Health
- Local Law Enforcement
- Board of Supervisors
- Social Services
- OC Community Resources
- OC Department of Education
- Community-Based Organization (Representative)
- Waymakers (Victims Representative)

PRESENTED

PUBLIC & PARTNERSHIP COMMENTS:

PUBLIC COMMENTS:

Carole Urie – Oral Re.: Phone call rates for those who are incarcerated; rates of other states and of other counties in California.

PARTNERSHIP COMMENTS:

Chair Sentman – Oral Re.: Looking to meeting in person for next meeting on 10/28/21, with virtual option.

ADJOURNED: 2:43 P.M.

SUMMARY ACTION MINUTES

*** KEY ***

Left Margin Notes

 $\begin{array}{lll} 1 & Don \ Barnes & A = Abstained \\ 2 & Tom \ DaR\'e & X = Excused \\ 3 & Jeff \ Nagel & N = No \\ 4 & Martin \ Schwarz & P.O. = Partnership \ Order \end{array}$

- 5 Steve Sentman
- 6 Todd Spitzer
- 7 Joe Balicki (Alternate)
- 8 Annette Mugrditchian (Alternate)
- 9 Jess Rodriguez (Alternate)

(1st number = Moved by; 2nd number = Seconded by)

/s/

STEVE SENTMAN Chair

/s/

Jamie Ross, Deputy Clerk of the Partnership



FUNDING REQUEST FORM

Please complete and submit your completed requests to Dat Thomas of the County Executive Office at dat.thomas@ocgov.com.

Project Title:	H.I.F	R.E. Resource Fair		
Total Funding Reques	ted:	\$10,000	Fiscal Year(s) Covered:	2021

Requesting Agency: Charitable Ventures / H.I.R.E.

Contact Name: Meghan Medlin Phone: 909-418-4648

Contact Email: meghan@medlinsolutions.com

Provide a detailed description of the project requested to be funded.

The Hub for Integration, Reentry & Employment (H.I.R.E.) is a fiscally sponsored project of Charitable Ventures, a 501(c)(3) nonprofit organization. Charitable Ventures was founded in 2007 with the mission to support and empower community leaders through capacity building, sponsorship, and incubation. H.I.R.E. was founded in 2020 in response to the need for integrated services for people being released back to the Orange County Community.

H.I.R.E.'s mission is to maximize the skills and talents of justice-involved youth and adults. We envision a unified Orange County where gaps in social, political, and economic opportunities are eliminated for justice-involved youth and adults. To realize the promise of our mission, we are committed to the following principles: 1. Unify Orange County stakeholders and community members; 2. Use research—informed, and data-driven strategies grounded in equity and justice; 3. Lift the voices of the community.

H.I.R.E. is collaborating with the City of Anaheim's City Council and a number of community organizations to provide a community-wide reentry job and resource fair in mid-September. In previous years, this event was held at the Honda Center in Anaheim and was a huge success. We had over 60 vendors and 300 returning citizens in attendance and additionally have received support from the CCP (as OCREP) to help fund the event.

The event will be held in a centralized location (Anaheim) with public transportation access making it easier for attendees to access and attend. In addition, it is an "adult-only" event geared towards returning citizens and their immediate families so that people who may have restrictions to being around children are not in violation.

Funding from the CCP would assist with the planning, coordination, logistics and direct costs for the event (e.g., staffing, tables/chairs, decorations, flyers/marketing, bus passes for attendees, etc.).

Coverage of a past resource fair <u>here</u>.

Explain how the project supports the OCCCP's Vision and Mission.

The resource fair meets the OCCCP's vision by connecting returning citizens with the jobs, services, transportation, and legal assistance needed to help reintegrate safely (and successfully) into our communities. In the past, this event has been a county-wide collaboration among community-based providers, employers, educators, and county and government agencies who come together to link clients with services, network with one another and create an overall more unified and safer community.

The CCP's mission to enhance public safety by holding offenders accountable and reducing recidivism through fiscally responsible, quantifiable, evidence-based, and promising practices that support victims and community restoration is met through the unifying of service providers and creating linkages for returning citizens to services and resources in the community that will aid in their successful reentry.

While quantifying actual recidivism reduction due to the event itself is not easily done, research indicates that being linked with identification and important documents, transportation, food, clothing and amenities, childcare and support, legal assistance, federal assistance benefits, bank accounts, technology assistance, employment, housing, and sober living residences can have a profound effect on one's ability to successfully reintegrate. Resource fair attendees will have access to all of these types of services at the event and are able to directly connect with and speak to the organizations and agencies equipped to help them succeed.

Explain how the project supports the Community Corrections System of Care.

The Integrated Services Strategy focuses on a collaborative success strategy for the county's highest utilizers of the corrections system. The resource fair is first and foremost, a collaboration of all community stakeholders for the successful reintegration of local offenders. Any adult who has criminal justice involvement is able to attend the event and get connected with the services they may need.

The Integrated Strategy devotes attention to addressing the underlying issues that the high utilizers have – which include things like employment, mental health, sobriety, housing, and transportation. Attendees will have access to these services in one place making it easier for them to link with the services, ask questions and find out more about them – effectively matching the "no wrong door" approach the strategy seeks to address under the Pillar 4/Reentry. With numerous service providers of all types in attendance, attendees are able to access the organization or service that best suits their individual situation.

TABLE 1

Project Description	AB 109 Funding for	Remaining Balance	
FY 20-21	BUDGETED	EXPENDED	
Carryover from FY 19-20	4,487,488		4,487,488
			0
Total Funds Available	4,487,488		4,487,488
Dedicated Bridge Housing for Reentry Population	(500,000)	0	(500,000)
Standardizing Policy and Procedures Manuals	(11,000)	(10,983)	(17)
Reentry Services	(3,969,183)	0	(3,969,183)
Total Approved Projects	(4,480,183)	(10,983)	(4,469,200)

Project Description	AB 109 Funding for Approved Projects	
FY 21-22	COMMITTED	
Carryover from FY 20-21	4,476,505	
Total Funds Available	4,476,505	
Dedicated Bridge Housing for Reentry Population	(500,000)	
Reentry Services	(3,959,183)	
Total Committed Projects	(4,459,183)	
Remaining Balance	17,322	Note 1
Proposed Project(s)		
H.I.R.E. Resource Fair	(10,000)	
Projected Remaining Balance	7,322	

Note 1 The remaining balances from the projects that were completed as of 6/30/21 were reassigned back into the AB 109 Funding for Approved Projects pot, which included the Court's Standardizing Policy and Procedures Manuals project.

TABLE 2

Project Description	CCP Planning	Remaining Balance	
FY 20-21	BUDGETED	EXPENDED	
Carryover from FY 19-20	1,487,758		1,487,758
BSCC Funds Received	200,000		200,000
Total Funds Available	1,687,758		1,687,758
CCP Coordinator	(75,000)	(48,262)	(26,738)
Evaluation of Recidivism Reduction Advisors	(16,110)	(9,090)	(7,020)
Research & Planning	(100,000)	(36,610)	(63,390)
Total Approved Projects	(191,110)	(93,962)	(97,148)

Project Description	CCP Planning / BSCC Survey				
FY 21-22	COMMITTED				
Carryover from FY 20-21	1,593,796				
BSCC Funds Expected	200,000				
Total Funds Available	1,793,796				
CCP Coordinator	(75,000)				
Research & Planning	(63,390)				
Total Committed Projects	(138,390)				
Remaining Balance	1,655,406				

Note 3 The remaining balances from the projects that were completed as of 6/30/21 were reassigned back into the CCP Planning/BSCC Survey pot, which included the Public Defender's CSUF Evaluation of Recidivism Reduction Advisors project.



AB 109 Quarterly Report

April to June 2021

Prepared by:

Orange County Community Corrections Partnership



VISION STATEMENT

"Enhancing the quality of life of Orange County residents by promoting public safety, reducing recidivism and creating safer communities."

MISSION STATEMENT

The **Mission** of the Orange County Community Corrections Partnership is to enhance public safety by holding offenders accountable and reducing recidivism by utilizing fiscally responsible, quantifiable, evidenced based and promising practices that support victims and community restoration.



Superior Court of California Erick L. Larsh, Presiding Judge





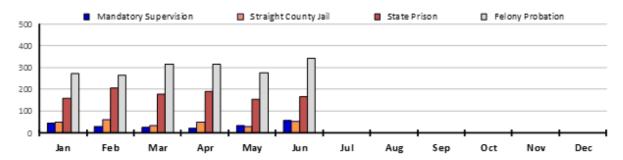
CRIMINAL JUSTICE REALIGNMENT

Fe lony Only Calendar Year 2021

I. FILINGS

Monthly		CY	Q1			Q2			Q3			Q4	
Me asu re	Average	2021	Jan Feb M	/lar	Apr	May	Jun	Jul	Aug	Sep	Oct	Nov	Dec
Felony Filings	1,100	6,602	933 1,094 1,2	58	1,205	1,009	1,103						

II. INITIAL SENTENCING



Souther sing Type	Month	CY		Q1			Q2			Q3			Q4	
Sentencing Type	Avg	2021	Jan	Feb	Mar	Apr	May	Jun	Jul	Aug	Sep	Oct	Nov	Dec
A. Mandatory Sup ervision (" split") [PC§1170(h)(5)(b)]	% 35	210	45	31	24	21	34	55						
B. Straight County Jail [PC§1170(h)(5)(a)]	% 45		47	60	35	50	29							
C. State Prison (non PC§1170 eligible)	% 175	1,050	160	204	176	190	153	167						
D. Felony Probation 54 [PC§1203.1]		1,779	l :			316								
E TOTAL 100	% 552	3,311	524	557	550	577	490	613						

III. PETITIONS /COURT'S MOTIONS TO REVOKE/MODIFY

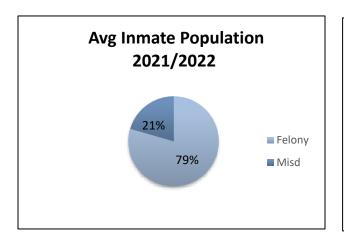
Parisiana / Caustle Bastiana	Month	CY		Q1			Q2			Q3			Q4	
Petitions / Court's Motions	Avg	2021	Jan	Feb	Mar	Apr	May	Jun	Jul	Aug	Sep	Oct	Nov	Dec
A. Mandatory Supervision ("split") 4	% 31	188	12	34	35	27	36	44						
B. Postrelease Community Supv 26	% 193	1,156	131	177	220	215	198	215						
C. Parole 4	% 27	163	18	27	38	29	27	24						
D. Felony Probation 679	6 499	2,993	394	463	536	486	513	601						
o Petitions 279	200	1,200	156	190	212	217	205	220						
○ Court's Motion 40%	299	1,793	238	273	324	269	308	381						
E TOTAL 100	% 750	4,500	555	701	829	757	774	884						

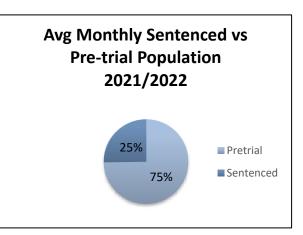


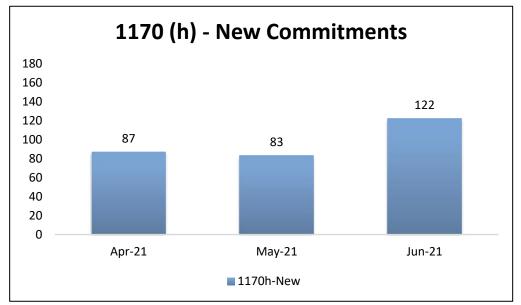
Orange County Sheriff's Department Don Barnes, Sheriff-Coroner



AVG Monthly PRCS Violators Booked	Menta	l Health Trea	AVG Monthly Population of PC 1170(h)	
	Onan Casas	New	Rec. Psy.	
41.00 per month	Open Cases	Cases	Drugs	138.00
	1,554	320	1,055	138.00
Average Length of Stay	Sick Calls	D V('')	Off Site	Serving an average of
107.02	Sick Calls	Dr. Visits	Dr. Visits	202.52 days
	10,501	7,920	228	





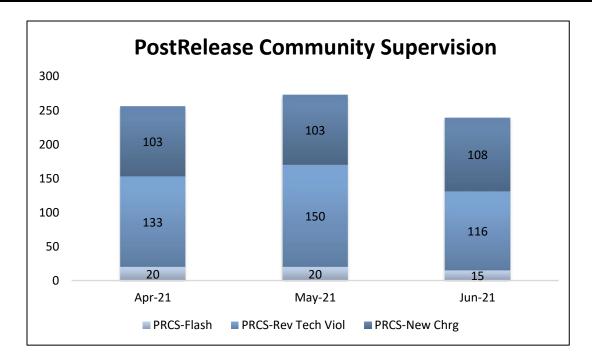


 Total number of PC 1170(h) offenders (non-violent, non-serious, non-sex offenders) sentenced to the Orange County Jails as a new commitment. Includes both straight and split sentences.

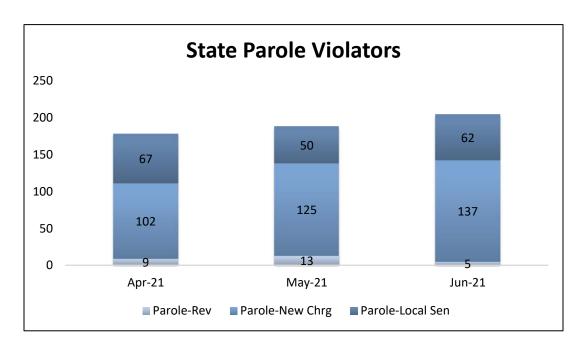


Orange County Sheriff's Department Don Barnes, Sheriff-Coroner





• Total number of Post-Release Community Supervision offenders booked on a 1) PC 3454(c) flash incarceration; 2) PC 3455(a) – revoked for technical violation; and 3) for new charges.



Total number of state parole violators booked on a 1) PC 3056(a) parole violation only; 2) received jail time as a result of a parole revocation hearing; and 3) any new offense(s) including PC 1170(h) charges.



Orange County Public Defender's Office Martin Schwarz, Public Defender



In 2021, the Recidivism Reduction Unit continues to have a positive impact on our community. As we recover from the health crisis and respond to numerous legislative changes, our clients' needs remain at the forefront of the public defender agenda.

Every day the Recidivism Reduction Unit (RRU) staff are reaching out and connecting our clients and linking them to services. These services will best support our clients by providing them the appropriate resources for their needs. The Re-Entry Unit continues to further the goal of reducing recidivism and making the community safer.

In this quarter of 2021, the Public Defender's Office has continued to staff the Realignment client population with three regularly assigned attorneys, two resource service paralegals, an attorney clerk, and a staff specialist. In addition, non-dedicated staff assist with investigation, clerical needs, and any additional Writs & Appeals issues on behalf of Realignment clients.

With respect to AB 109 specifically, the overall number of Post-release Community Supervision (PCS), Mandatory Supervision (MS), and parole cases remained steady. We continue to have a significant increase in referrals and community partners.

For this quarter of 2021, the Public Defender's Office handled the following AB 109 matters:

PCS Cases	MS Cases	Parole Cases	Total Court Appearances (includes PCS, MS and Parole)	Contested
Opened	Opened	Opened		Hearings
653	99	82	1,406	5

In addition to our legal work, the Public Defender's Office continues to assist in the reduction of recidivism by working directly with clients to reduce their risk factors and increase stability in their lives. To this end, our two dedicated resource paralegals work closely with clients, helping them acclimate in society after release from custody. As mentioned above, our two Recidivism Reduction Advisors will be a critical component in assisting our AB 109 clients. They will work with our paralegals and continue to collaborate with OC Probation, the Division of Adult Parole Operations (DAPO) of the California Department of Corrections and Rehabilitation (CDCR), Sheriff's Department (OCSD), and Health Care Agency (HCA).

Client Contacts	Program and service referrals	Obtaining Valid Forms of Identification
747	110	358

On a weekly basis, our paralegals visit the day reporting centers run by OC Probation and DAPO. In addition, they work with the OCSD on the re-entry program to further assist clients in connecting with services.



Orange County Public Defender's Office Martin Schwarz, Public Defender



Again this quarter, our resource paralegals continue to assist our clients with necessary resources and programs.

Throughout the second quarter of 2021, our paralegals and support staff provided the following assistance to our clients:

- Assisted our clients with obtaining valid forms of identification, including driver's licenses and birth certificates required to obtain employment, housing, and transportation.
- Helped our clients enroll in programs for family reunification services.
- Worked with our clients to obtain immigration documents to help them obtain citizenship.
- Obtained General Relief benefits, food stamps, Medi-Cal, and other forms of government assistance for our clients.
- Helped our clients obtain treatment, including sober living and drug and alcohol rehabilitation services.
- Assisted our clients with receiving mental health services.
- Helped our clients to receive veteran benefits and assistance.

Legislative Relief

As discussed in the previous report, Fire Camp Relief Bill (AB 2147), allows a defendant who successfully participated in the California Conservation Camp Program or a county inmate hand crew as an incarcerated individual, and has been released from custody, to petition to withdraw their plea of guilty or plea of nolo contendere and enter a plea of not guilty. With some exceptions, the bill permits the court to dismiss charges in the interest of justice. The defendant is released from all penalties and disabilities resulting from the offense. In granting this relief, the bill requires the court to order the early termination of probation, parole, or supervised release if the court determines that the defendant has not violated any of the terms or conditions of their release during the pendency of the petition. We continue to review requests for relief under this statute and have filed a number of petitions advocating for the release of penalties for qualifying participants.

Assembly Bill 1950 reduced the length of probation for many classes of crimes. Current probationers became eligible for relief in January 2021 if their probation term exceeded the new maximum time limits. While all stakeholders agreed on a process for petition and review, litigation on some disputed cases has been required. Attorneys in the RRU have filed petitions seeking relief from probation in these contested cases.

On January 1, 2021, SB 384 replaced California's existing statutes requiring universal lifetime registration for individuals convicted of various sexual offenses. The bill outlines a new tier-based registration system. Under this revised legislative scheme, offenses are broken into tiers requiring 10 years (tier one), 20 years (tier two), and lifetime (tier three) registration periods. Juveniles convicted of a sex offense are required to register as a sex offender for a minimum of either five or ten years. The law allows current registrants to petition the court for relief under the statute if they have completed the proscribed term. It is estimated there are 3,500 sex offender registrants in Orange County. The Public Defender's Office has received numerous requests to file petitions. The RRU evaluating each one of these cases for potential relief. Petitions are being prepared and litigated for each eligible client.



Orange County Public Defender's Office Martin Schwarz, Public Defender



With assistance from our lawyers, paralegals, and support staff, our clients have been able to make strides towards creating stability and reducing recidivism. The Public Defender's Office continues to collaborate with our system partners to obtain positive outcomes including obtaining employment, locating housing, and receiving treatment for substance use disorders and mental health diagnosis.





Total Population Analysis

In the second quarter of 2021, the Orange County District Attorney's Office (OCDA) handled a total of 926 petitions for a violation of AB 109 supervision. The 926 petitions were for a total of 586 different defendants. Of the 586 defendants, 475 (81%) were repeat offenders, having received at least 1 prior petition. 254 (43%) had at least 5 prior petitions, and 85 (15%) had more than 10 prior petitions.

Additionally, in the second quarter of 2021, the OCDA filed 1,187 new criminal cases—524 felony (44%) and 663 misdemeanors (56%)—against a total of 950 defendants who are currently or previously on AB 109 supervision. Narcotic charges were the most common new felony filed against an AB 109 (96 cases), followed by weapons charges (69 cases). Auto theft, burglary and fraud charges remained common as well.

Overall, PRCS defendants remained the largest population of violators, and those on mandatory supervision remained most likely to commit new offenses.

The following pages of this report break down the above statistics by form of supervision: mandatory supervision, PRCS, and parole.

	2nd Quarter	YTD 2021	Projected 2021	Projected Change 2020 to 2021	2020	2019	2018
# Defendants	586	967	1934	11%	1740	2164	2106
# Grants/Cases	617	1034	2068	12%	1840	2290	2217
# Petitions	926	1978	3956	22%	3249	4351	4426

# of Prior Petitions	No Priors	1	2	3	4	5	6-10	11-15	More than 15
# Defendants this									
Quarter	111	79	55	41	46	44	125	51	34
# Defendants this Year	186	133	107	73	70	65	191	91	51

New Crime	2nd Quarter	YTD 2021	Projected 2021	Projected Change 2020 to 2021	2020	2019	2018
# of Defendants	950	1887	3774	27%	2971	3391	3652
Filed Cases	1187	2895	5790	-4%	6029	7248	7882

*This data is live and is constantly being added to and corrected. Past reported numbers change because cases are constantly being edited.





Mandatory Supervision Violation Analysis

In the 2nd quarter of 2021, the OCDA received 210 petitions for a violation of Mandatory Supervision by 141 defendants. Of these defendants 94 were repeat offenders, having received at least 1 prior petition: 12 defendants had more than 5 petitions and 1 had over 10 prior petitions.

	2nd Quarter	YTD 2021	Projected 2021	Projected Change 2020 to 2021	2020	2019	2018
# Defendants	141	226	452	27%	356	472	475
# Grants/Cases	172	292	584	29%	454	599	577
# Petitions	210	390	780	33%	588	855	876

# of Prior Petitions	No Priors	1	2	3	4	5	6-10	11-15	More than 15
# Defendants this Quarter	47	31	17	13	14	7	10	1	1
# Defendants this Year	80	47	32	19	19	14	14	1	0

Average Sentence for Sustained Violation: <u>6 months LOCAL</u>

New Crime Analysis

In the 2nd quarter of 2021, the OCDA filed 354 new criminal cases (145 felonies and 209 misdemeanors) against 272 defendants currently or previously on Mandatory Supervision. These new cases include felony charges of Narcotics Sales, Auto Theft, and Fraud.

New Crime	2nd Quarter	YTD 2021	Projected 2021	Projected Change 2020 to 2021	2020	2019	2018
# of Defendants	272	533	1066	25%	853	1069	1184
Filed Cases	354	831	1662	-9%	1818	2381	2714

Felony Case Breakdown (Count 1)					
NAR SALES	33				
AUTO THEFT	30				
FRAUD	17				
WEAPONS	15				
BURGLARY	14				
NAR POSS	7				
OTHER	29				

New Offense Rates for 2nd Quarter:

2020 -	New offense w/in 1 yr of supervision	74%
2018 -	New offense w/in 3 yrs of supervision	91%
2016 -	New offense w/in 5 yrs of supervision	87%

^{*} Rates are for defendants placed on supervision during the 1st Q 2020 with new offenses between 1/1/2020 and 3/31/2021, 1st Q 2018 with new offense between 1/1/2018 and 3/31/2021, and 1st Q 2016 with new offenses between 1/1/2016 and 3/31/2021.

Average time between being placed on Supervision and first date of violation for a new crime 192





Post Release Community Supervision Violation Analysis

In the 2nd quarter of 2021, the OCDA received 636 petitions for a violation of PRCS by 374 defendants. Of these defendants 335 were repeat offenders, having received at least 1 prior petition: 179 defendants had over 5 petitions and 77 had over 10 prior petitions.

	2nd Quarter	YTD 2021	Projected 2021	Projected Change 2020 to 2021	2020	2019	2018
# Defendants	374	613	1226	15%	1068	1233	1219
# Grants/Cases	374	613	1226	14%	1071	1236	1229
# Petitions	636	1415	2830	27%	2226	2810	2939

# of Prior Petitions	No Priors	1	2	3	4	5	6-10	11-15	More than 15
# Defendants this Quarter	39	36	32	25	31	32	102	45	32
# Defendants this Year	60	63	64	50	48	42	157	82	47

Average Sentence for Sustained Violation: 44 Days Jail

New Crime Analysis

In the 2nd quarter of 2021, the OCDA filed 566 new criminal cases (260 felonies and 306 misdemeanors) against 475 defendants currently or previously on PRCS. These new cases include felony charges of Narcotics Sales, Weapons, and Auto theft.

New Crime	2nd Quarter	YTD 2021	Projected 2021	Projected Change 2020 to 2021	2020	2019	2018
# of Defendants	475	958	1916	27%	1506	1637	1778
Filed Cases	566	1435	2870	-1%	2897	3275	3620

Felony Case Breakdown (Count 1)					
NAR SALES	46				
WEAPONS	34				
AUTO THEFT	27				
BURGLARY	25				
ASSAULT	19				
FRAUD	17				
OTHER	78				

New Offense Rates for 1st Quarter:

2020 -	New offense w/in 1 yr of supervision	60%
2018 -	New offense w/in 3 yrs of supervisio	33%
2016 -	New offense w/in 5 yrs of supervisio	73%

Rates are for defendants placed on supervision during the 1st Q 2020 with new offenses between 1/1/2020 and 3/31/2021, 1st Q 2018 with new offense between 1/1/2018 and 3/31/2021, and 1st Q 2016 with new offenses between 1/1/2016 and 3/31/2021.

Average time between being placed on Supervision and first date of violation for a new crime 452 days





Parole Violation Analysis

In the 2nd quarter of 2021, the OCDA received 80 petitions for a violation of Parole by 71 defendants. Of these defendants 46 were repeat offenders, having received at least 1 prior petition: 19 defendants had more than 5 petitions and 6 had over 10 prior petitions.

	2nd Quarter	YTD 2021	Projected 2021	Projected Change 2019 to 2020	2020	2019	2018
# Defendants	71	128	256	-19%	316	459	412
# Grants/Cases	71	129	258	-18%	315	455	411
# Petitions	80	173	346	-20%	435	686	611

# of Prior Petitions	No Priors	1	2	3	4	5	6-10	11-15	More than 15
# Defendants this Quarter	25	12	6	3	1	5	13	5	1
# Defendants this Year	46	23	11	4	3	9	20	8	4

Average Sentence for Sustained Violation: <u>85 days JAIL</u>

New Crime Analysis

In the 2nd quarter of 2021, the OCDA filed 267 new criminal cases (119 felonies and 148 misdemeanors) against 203 defendants currently or previously on Parole. These new cases include felony charges of Weapons and Sexual Assault and Auto theft.

New Crime	2nd Quarter	YTD 2021	Projected 2021	Projected Change 2020 to 2021	2020	2019	2018
# of Defendants	203	396	792	29%	612	685	690
Filed Cases	267	629	1258	-4%	1314	1592	1548

Felony Case Breakdown (Count 1)						
WEAPONS	20					
NAR POSS	17					
SEX ASSAULT	13					
BURGLARY	12					
ASSAULT	11					

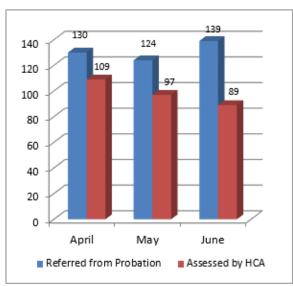
Orange County Health Care Agency Clayton Chau, PhD., Agency Director



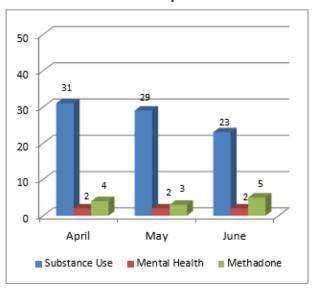
Behavioral Health Services

Referrals and Admissions

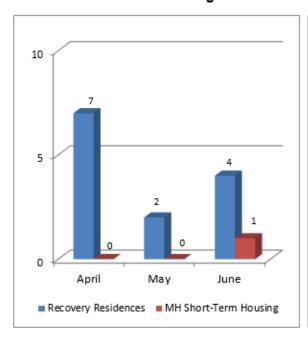
Probation Referrals & HCA Assessments



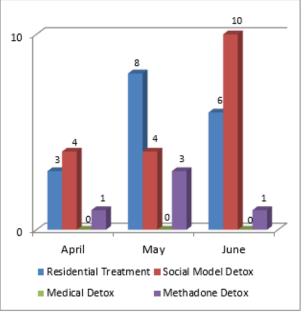
Admitted to Outpatient Treatment



Admitted to Housing



Admitted to Residential Treatment/Detox





Orange County Health Care Agency Clayton Chau, PhD., Agency Director



AB 109 HCA Behavioral Health Services Referrals and Admissions from April – June 2021:

Referrals	Total
Outpatient SUD Treatment	132
Residential SUD Treatment	71
Social Model Detox	35
Medical Detox	0
Methadone Detox	4
Methadone Maintenance	33
Other Medication-Assisted Treatment	0
Mental Health Outpatient	16
Psychiatric Services	4
Full Service Partnership (FSP)	8
Mental Health Short-Term Housing	4
Recovery Residences	13

Admissions	Total
Outpatient SUD Treatment	83
Residential SUD Treatment	17
Social Model Detox	18
Medical Detox	0
Methadone Detox	5
Methadone Maintenance	12
Other Medication-Assisted Treatment	0
Mental Health Outpatient	6
Psychiatric Services	4
Full Service Partnership (FSP)	5
Mental Health Short-Term Housing	1
Recovery Residences	13

Behavioral Health Services

HCA continues to partner with Probation by providing behavioral health assessments, referrals and linkages and treatment services. HCA AB 109 screeners continues to be available on site at Probation offices to coordinate services, follow up with referrals, and screen and link individuals to appropriate services. During this quarter, outreach and screening services by AB screeners were provided telephonically and as needed in-person following safety guidelines. Outpatient treatment providers continued to offer services via in-person, telehealth and telephone as needed. Two additional programs opened at the Be Well Orange Campus. In mid-April, the crisis residential program opened and began taking referrals. The Substance Use Treatment Services (SUTS) Residential Program serving those that need ASAM 3.1 level of care opened on 5/10/21. In June, the County's first recovery station at the Be Well Orange Campus expanded their referral source to include county-operated programs in addition to the City of Orange Police Department. On 6/28/21, the Assessment for Residential Treatment (ART) Team moved from Santa Ana to the Westminster Clinic location and have expanded to increase staffing. This expansion accommodated the increasing demand for assessment for residential treatment and created a more efficient process for connecting individuals to residential services. Additionally, to support successful linkage and reentry for individuals with behavioral health disorders, a training presentation was developed and offered in May and June for Correctional Health Services and Behavioral Health staff and contracted providers who work with justice-involved population. The training presentation focused on best practices and guidelines for successful transition, post-custody behavioral health services that are available, and coordination and collaborative efforts and strategies to support continuity of care.

During this quarter, there were 393 referrals received from Probation. Of those assessed by AB 109 screeners, 320 service referrals were made and of those service referrals 164 (51%) resulted in admission. Of the service referrals made, 22% were for residential SUD treatment, 41% for outpatient SUD treatment, 12% for detox, 5% for recovery residences and mental health short-term housing, 6% for mental health outpatient and bridge medication, 3% for FSP, and 10% for methadone maintenance. For service referrals that were made but did not result in admission, primary reasons included lack of client follow through



Orange County Health Care Agency Clayton Chau, PhD., Agency Director

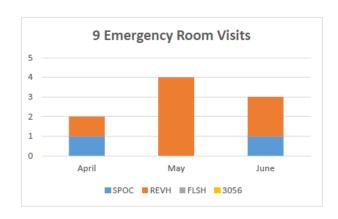


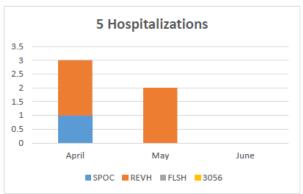
with scheduled intake appointment and client declined treatment. When an individual does not enroll in services Probation is notified and the HCA AB 109 team works with Probation to engage the individual in appropriate services.

Correctional Health Services

Vivitrol Administration, Emergency Room, and Hospitalizations

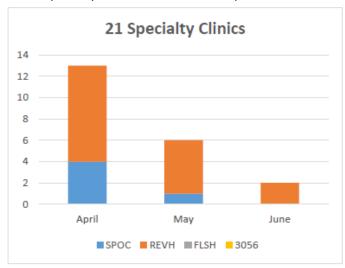
Correctional Health Services' staff administered zero (0) Vivitrol in the second quarter of 2021. A total of fourteen (14) AB 109 inmates were either hospitalized or treated in the Emergency Department. There was no change from the previous quarter.





Specialty Clinics

All primary care physician services are provided within the jail; however, when an AB 109 inmate needs specialty services, they are transported to specialty medical clinics off-site—such as, Cardiology, Nephrology, Oncology, OB, Surgery, etc.. There are currently 26 specialty clinic services available with 21 clinic visits completed during the 2nd quarter of 2021 for AB 109 inmates specifically. This equates to approximately 3% of the total specialty clinic services for this quarter.





Orange County Health Care Agency Clayton Chau, PhD., Agency Director



AB109 Type:	SPOC	REVH	FLSH	TOTAL PER
TOTAL NUMBER OF APPTS	5	16	0	CLINIC
CARDIOLOGY	0	0	0	0
DERMATOLOGY	0	2	0	2
ECHOCARDIOGRAM	0	0	0	0
EEG	0	0	0	0
ENT	0	0	0	0
ENDOCRINOLGOY	1	0	0	1
GASTROENTEROLOGY	1	0	0	1
GENERAL SURGERY	0	2	0	2
NEUROLOGY	0	0	0	0
NUCLEAR MEDICINE	0	0	0	0
HEMATOLOGY/ONCOLOGY	0	2	0	2
INTERVENTIONAL RADIOLOGY	1	0	0	1
OPTHALMOLOGY	1	0	0	1
ORAL SURGERY	0	0	0	0
ORTHOPEDICS	1	4	0	5
OTHER	0	1	0	1
PET SCAN	0	0	0	0
PHYSICAL THERAPY	0	0	0	0
RADIOLOGY	0	2	0	2
ULTRASOUND	0	2	0	2
UROLOGY	0	1	0	1
				21

In-custody Correctional Health Services triages and screens every AB 109 inmate in the jail to determine their medical and mental health needs and subsequent treatment and medication plan. The volume of patients is reflected in the Sheriff's section of this report, as all in-custody inmates on the Sheriff's census are also managed by in-custody healthcare staff.

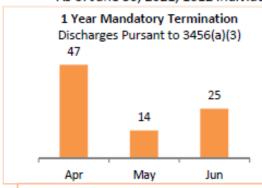


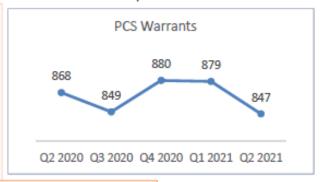
Orange County Probation DepartmentSteven J. Sentman, Chief Probation Officer

ITEM #4

Since the inception of AB 109 through June 30, 2021, OC Probation has supervised 10,254 former state prisoners.

As of June 30, 2021, 1012 individuals were on PCS active supervision.





PCS individuals without custodial sanctions are mandatorily discharged after one year. During the second quarter of 2021, 86 individuals were released on one-year mandatory terminations.

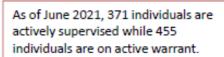
PCS Controlling Person Offense	Person	Property	Drug	Weapons	Other
(All Felonies)	13%	32%	30%	9%	16%

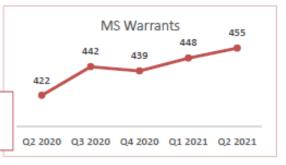
Mandatory Supervision

Individuals with MS Convictions from October 1, 2011 through June 30, 2021 = 4,428

Mandatory Supervision (MS) individuals are offenders sentenced under PC § 1170(h) who receive jail

time followed by supervision. During the second quarter of 2021, 74 individuals were sentenced to MS. In addition, 63 individuals were sentenced but are still in Orange County Jails – once released, OC Probation will supervise them.





Day Reporting Centers (DRC)

		April 1, 2021 – J	une 30, 2021				
90 Program Referrals*		61 Program E	ntries*	80 Program Disch	80 Program Discharges*		
Referral Reason (%)		Risk Level at E	ntry (%)	Phase at Exit 1-3 (%)			
Benefit to Participant	25%	High	67%	1	12%		
Sanction	12%	Medium	21%	2	75%		
Both	22%	Low	10%	3	13%		
Unknown	41%	Not Assessed	2% * Referrals, entries,	and discharges were affected by the Cl	OVID-19 pandemic.		





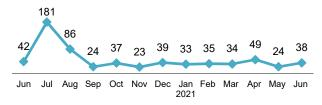
Orange County Probation Department Steven J. Sentman, Chief Probation Officer Bryan Prieto, Assistant Chief Probation Officer

AB109 Monthly Stats June 2021

Postrelease Community Supervision (PCS)

Releases from Prison*

from 10/1/11 - 6/30/21 = 10,254 2021 YTD = 213 2021 Monthly Avg = 36



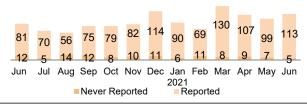
PCS Active Supervision

• 1,012



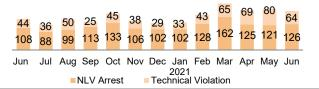
Warrants*

2021 YTD = 654 2021 Monthly Avg = 109



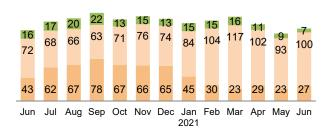
Revocations*

2021 YTD = 1118 2021 Monthly Avg = 186



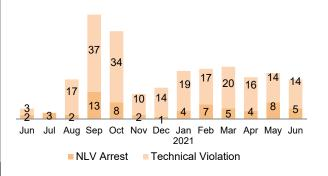
Day Reporting Center Participants

2021 Monthly Avg = 142 2021 Monthly Avg: (AB109 = 53, GenSup = 89) Phase 1 Phase 2 Phase 3



Flash Incarcerations*

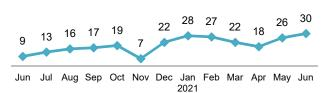
2021 Monthly Avg = 22 2020 Monthly Avg = 21



Mandatory Supervision (MS)

Individuals with MS Convictions*

from 10/1/11 - 6/30/21 = 4,428 2021 YTD = 151 2021 Monthly Avg = 25



MS Active Supervision

excludes warrants)

Warrants 455

371

June Flash

1

^{*} In response to the COVID-19 pandemic, the California Governor declared a State of Emergency in March 2020. The State also closed courts, altered the timing of prison releases to Counties and enacted measures, such as zero bail, to reduce jail populations. These actions affected PCS releases, MS convictions, Warrants, Revocations, and Flash Incarcerations.

Ross, Jamie

From: caroleurie returninghomefoundation.org < caroleurie@returninghomefoundation.org >

Sent: Thursday, July 22, 2021 12:15 PM

To: Ross, Jamie

Subject: OCCCP meeting... Carole Urie will request public comment. Here is a link to CPUC website

referencee.

Attention: This email originated from outside the County of Orange. Use caution when opening attachments or links.

Jamie: Below is the link I will cite in my statement

The full text of the proposed CPUC decision is made available through the link provided below on July 12, 2021.

A copy of the filed document can be retrieved at the link below:

https://docs.cpuc.ca.gov/SearchRes.aspx?docformat=ALL&docid=392632776

Carole Urie (she, her, hers) Founder & CEO



Returning Home Foundation

a Non-Profit 501(c)(3) Organization 668 N. Coast Hwy Ste 236, Laguna Beach, CA 92651 phone: 949.494.4571 * fax: 949.242-5115 * cell:: 949.933.5665 www.returninghomefoundation.org caroleurie@returninghomefoundation.org

Returning Home Foundation's mission is to educate and create public awareness about recidivism so that programs for previously incarcerated persons who are returning home can succeed and therefore recidivism can be reduced; and to support groups who are actively involved with facilitating such programs. We believe an informed public will encourage their legislators to seek new solutions that balance public safety with smart fiscal responsibility.